# Comfort Dental Center

27011 McBean Pky., Valencia CA 91355



OFFERING MEMORANDUM

PE/AK
COMMERCIAL

## Comfort Dental Center

Exclusively Marketed by:

### Michael Makabeh

Senior Commercial Acquistion Manager (310) 994 - 3564 MMakabeh@gmail.com Lic: 01411477

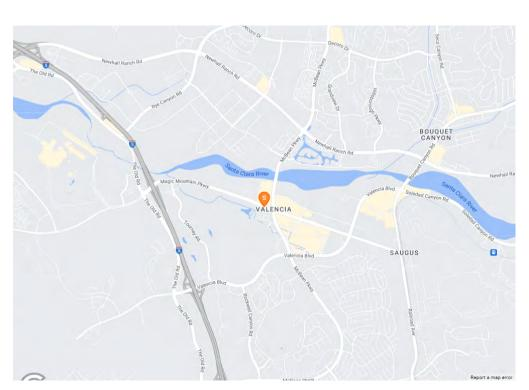



5900 Canoga Ave suite 110 Woodland hills, CA 91367

We obtained the following information above from sources we believe to be reliable. However, we have not verified its accuracy and make no guarantee, warranty or representation about it. It is submitted subject to the possibility of errors, omissions, change of price, rental or other conditions, prior sale, lease or financing, or withdrawal without notice. We include projections, opinions, assumptions or estimates for example only, and they may not represent the current or future performance of the property. You and your tax and legal advisors should conduct your own investigation of the property and transaction.

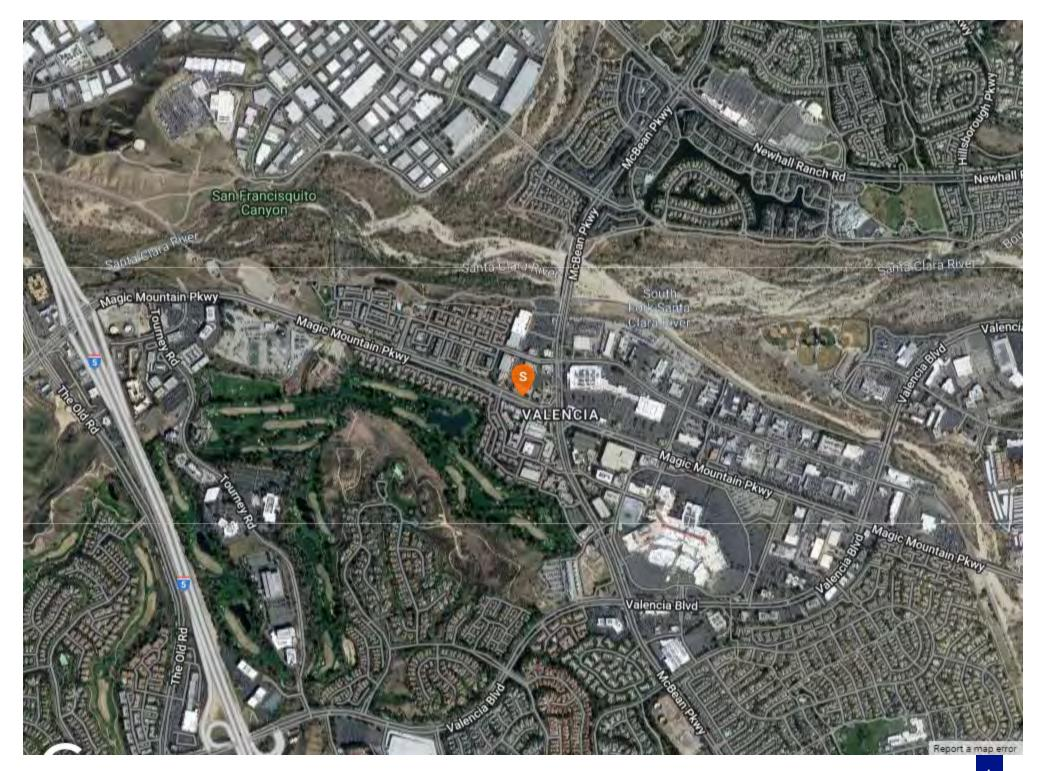
## Business For Sale - \$600,000

- Available- Dental practice for sale Valencia, CA
- Rare opportunity to purchase Local Dental Practice.
- Existing practice with all Dental Improvements and equipment in good condition.
- Located on McBean Parkway in Valencia, one of the best business centers with high traffic.
- Great Dental Office with 6 Operatories and small lab
- Office 2,500 Sqft building with plenty of free parking
- Other Dental Practices Available in Other Areas

















1 MILE	3 MILE	5 MILE
4,456	62,577	134,880
9,474	86,035	181,248
9,211	91,118	191,394
9,084	92,110	193,812
333	2,528	7,541
33	414	871
1,705	14,751	25,239
1,675	20,373	54,313
473	6,713	22,390
6,129	61,845	125,056
527	4,732	10,051
-1.40 %	1.10 %	1.25 %
1 MILE	3 MILE	5 MILE
160	1,519	2,553
59	919	1,823
128	1,208	2,336
202	1,822	3,615
486	3,584	6,975
613	4,104	7,746
613 862	4,104 7,519	7,746
862	7,519	14,279
862 556	7,519 4,536	14,279 8,956
	4,456 9,474 9,211 9,084 333 33 1,705 1,675 473 6,129 527 -1.40 %  1 MILE 160 59 128 202	4,456       62,577         9,474       86,035         9,211       91,118         9,084       92,110         333       2,528         33       414         1,705       14,751         1,675       20,373         473       6,713         6,129       61,845         527       4,732         -1.40 %       1.10 %         1MILE       3 MILE         160       1,519         59       919         128       1,208         202       1,822

1 MILE	3 MILE	5 MILE
2,193	22,530	44,084
3,966	30,505	57,930
3,801	32,052	60,643
3,726	32,257	61,162
2.42	2.82	3.01
1,209	16,610	32,463
777	5,187	10,214
1,867	22,068	44,053
1,934	9,984	16,591
426	1,889	3,184
4,227	33,941	63,827
1,884	22,490	44,876
1,842	9,767	16,286
502	2,170	3,604
4,228	34,427	64,766
-2.00 %	0.65 %	0.85 %
	2,193 3,966 3,801 3,726 2.42 1,209 777 1,867 1,934 426 4,227 1,884 1,842 502 4,228	2,193 22,530 3,966 30,505 3,801 32,052 3,726 32,257 2.42 2.82 1,209 16,610 777 5,187 1,867 22,068 1,934 9,984 426 1,889 4,227 33,941 1,884 22,490 1,842 9,767 502 2,170 4,228 34,427



2021 POPULATION BY AGE	1 MILE	3 MILE	5 MILE	2026 POPULATION BY AGE	1 MILE	3 MILE	5 MILE
2021 Population Age 30-34	829	6,594	14,473	2026 Population Age 30-34	983	7,477	16,737
2021 Population Age 35-39	737	6,123	13,528	2026 Population Age 35-39	828	7,729	16,420
2021 Population Age 40-44	691	6,066	12,860	2026 Population Age 40-44	630	6,207	13,517
2021 Population Age 45-49	652	6,412	13,179	2026 Population Age 45-49	601	5,768	12,042
2021 Population Age 50-54	630	6,696	13,512	2026 Population Age 50-54	555	5,855	11,917
2021 Population Age 55-59	627	6,332	12,763	2026 Population Age 55-59	533	6,049	11,852
2021 Population Age 60-64	525	5,562	11,052	2026 Population Age 60-64	509	5,595	11,077
2021 Population Age 65-69	387	4,241	8,244	2026 Population Age 65-69	421	4,916	9,648
2021 Population Age 70-74	258	3,444	6,264	2026 Population Age 70-74	296	3,725	7,204
2021 Population Age 75-79	154	2,255	4,084	2026 Population Age 75-79	193	2,892	5,303
2021 Population Age 80-84	72	1,325	2,374	2026 Population Age 80-84	111	1,767	3,172
2021 Population Age 85+	61	1,300	2,340	2026 Population Age 85+	64	1,484	2,697
2021 Population Age 18+	7,253	70,175	147,779	2026 Population Age 18+	7,274	72,155	151,755
2021 Median Age	36	38	37	2026 Median Age	36	39	37
2021 INCOME BY AGE	1 MILE	3 MILE	5 MILE	2026 INCOME BY AGE	1 MILE	3 MILE	5 MILE
Median Household Income 25-34	\$89,817	\$95,989	\$96,963	Median Household Income 25-34	\$97,689	\$104,362	\$105,519
Average Household Income 25-34	\$110,306	\$118,429	\$118,781	Average Household Income 25-34	\$128,639	\$137,842	\$138,361
Median Household Income 35-44	\$118,881	\$130,836	\$127,640	Median Household Income 35-44	\$138,872	\$150,793	\$146,911
Average Household Income 35-44	\$145,608	\$157,388	\$153,676	Average Household Income 35-44	\$168,005	\$178,896	\$175,818
Median Household Income 45-54	\$150,969	\$151,146	\$147,231	Median Household Income 45-54	\$165,250	\$164,137	\$160,437
Average Household Income 45-54	\$176,729	\$181,516	\$175,702	Average Household Income 45-54	\$200,003	\$202,468	\$197,057
Median Household Income 55-64	\$127,187	\$132,275	\$129,549	Median Household Income 55-64	\$149,729	\$152,881	\$150,140
Average Household Income 55-64	\$158,342	\$163,820	\$159,106	Average Household Income 55-64	\$183,161	\$189,185	\$183,343
Median Household Income 65-74	\$104,078	\$94,155	\$92,024	Median Household Income 65-74	\$112,566	\$106,629	\$104,810
Average Household Income 65-74	\$123,644	\$117,828	\$116,405	Average Household Income 65-74	\$144,609	\$140,659	\$138,758
Average Household Income 75+	\$81,323	\$79,516	\$78,562	Average Household Income 75+	\$93,422	\$98,531	\$97,993

## **Comfort Dental Center**



### **CONFIDENTIALITY and DISCLAIMER**

The information contained in the following offering memorandum is proprietary and strictly confidential. It is intended to be reviewed only by the party receiving it from Peak Commercial and it should not be made available to any other person or entity without the written consent of Peak Commercial.

By taking possession of and reviewing the information contained herein the recipient agrees to hold and treat all such information in the strictest confidence. The recipient further agrees that recipient will not photocopy or duplicate any part of the offering memorandum. If you have no interest in the subject property, please promptly return this offering memorandum to Peak Commercial. This offering memorandum has been prepared to provide summary, unverified financial and physical information to prospective purchasers, and to establish only a preliminary level of interest in the subject property.

The information contained herein is not a substitute for a thorough due diligence investigation. Peak Commercial has not made any investigation, and makes no warranty or representation with respect to the income or expenses for the subject property, the future projected financial performance of the property, the size and square footage of the property and improvements, the presence or absence of contaminating substances, PCBs or asbestos, the compliance with local, state and federal regulations, the physical condition of the improvements thereon, or financial condition or business prospects of any tenant, or any tenant's plans or intentions to continue its occupancy of the subject property.

The information contained in this offering memorandum has been obtained from sources we believe reliable: however, Peak Commercial has not verified, and will not verify, any of the information contained herein, nor has Peak Commercial conducted any investigation regarding these matters and makes no warranty or representation whatsoever regarding the accuracy or completeness of the information provided. All potential buyers must take appropriate measures to verify all of the information set forth herein. Prospective buyers shall be responsible for their costs and expenses of investigating the subject property.

Exclusively Marketed by:

#### Michael Makabeh

Senior Commercial Acquistion Manager (310) 994 - 3564 MMakabeh@gmail.com Lic: 01411477

